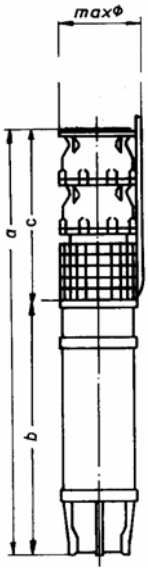

1 2 3 4

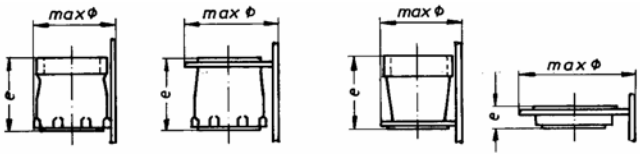

Σύνδεση με τον καταθλιπτικό αγωγό / piping connection					
αρ. Στομίου Figure	Στόμιο εξαγωγής με αντεπίστροφη βαλβίδα Non-Return Valve	Στόμιο εξαγωγ. χωρίς βαλβίδα Taper	Μήκος Length e mm	Βάρος Weight kg	τοποθέτηση Installation
1	G4		242	12	v
1	G5		211	13	v
3		G4	56	5	h+v

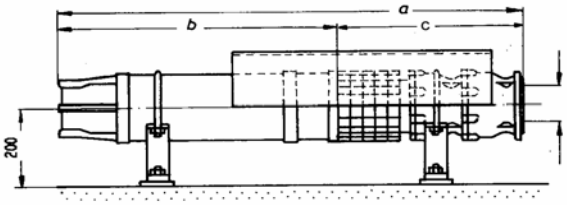

5

A B

A : cooling shroud
B : pressure shroud (Booster)

Curve	Αντλία + Κινητήρας Pump + Motor 2)	ονομαστ. στοιχεία Κινητήρα Motor rated data P kW	HP	I (400V) A	Ø mm	max Ø mm	Μήκος / Length a unit mm	b motor mm	c pump mm	Βάρος / Weight unit kg	motor kg	pump kg	τοποθέτηση Installation	Καλώδια κινητήρα Motor leads απευθείας direct	Y-Δ star-delta	Μανδύας ψύξης/πίεσης cooling/pressure Shroud D mm	L mm	kg
1	PN84- 1 + M6-200	7,5	10	17,2	144	188	879	594	285	64	42	22	h+v	1FL 4x2,5	2FL 3/4x2,5	1)	1)	1)
2	PN84- 2 + M6-340	15	20	32	144	188	1134	734	400	89	57	32	h+v	1FL 4x4	2FL 3/4x2,5	1)	1)	1)
3	PN84- 3 + M6-460	22	30	46,5	144	188	1369	854	515	112	70	42	h+v	1FL 4x6	2FL 3/4x2,5	1)	1)	1)
4	PN84- 4 + M6-600	30	40	62	144	190	1624	994	630	138	86	52	h+v	1FL 4x10	2FL 3/4x4	1)	1)	1)
5	PN84- 5 + M6-650	33	45	68	144	190	1789	1044	745	154	92	62	h+v	1FL 4x10	2FL 3/4x4	1)	1)	1)
6	PN84- 6 + M8-480	46	62	90	190	191	2075	1188	887	226	154	72	h+v	1FL 4x16	2FL 3/4x6	1)	1)	1)
7	PN84- 7 + M8-530	50	68	96	190	191	2240	1238	1002	246	164	82	h+v	1FL 4x16	2FL 3/4x6	1)	1)	1)
8	PN84- 8 + M8-650	60	80	115	190	197	2475	1358	1117	282	190	92	h+v	4Rd 1x16P	2FL 3/4x10	1)	1)	1)
9	PN84- 9 + M8-710	68	93	130	190	197	2650	1418	1232	304	202	102	h+v	4Rd 1x16P	2FL 3/4x10	1)	1)	1)
10	PN84-10 + M8-820	75	100	143	190	200	2875	1528	1347	337	225	112	v	4Rd 1x25P	2FL 3/4x16	1)	1)	1)
11	PN84-11 + M8-930	83	113	158	190	200	3100	1638	1462	371	249	122	v	4Rd 1x25P	2FL 3/4x16	1)	1)	1)
12	PN84-12 + M8-930	83	113	158	190	200	3215	1638	1577	381	249	132	v	4Rd 1x25P	2FL 3/4x16	1)	1)	1)
13	PN84-13 + M8-990	90	125	172	190	200	3390	1698	1692	403	261	142	v	4Rd 1x25P	2FL 3/4x16	1)	1)	1)
14	PN84-14 + M8-990	90	125	172	190	230	3640	1698	1942	427	261	166	v	4Rd 1x25P	2FL 3/4x16	1)	1)	1)
15	PN84-15 + MI10-600	110	150	220	230	230	3590	1533	2057	452	276	176	h+v	4Rd 1x35P	4Rd 1x16P	1)	1)	1)
16	PN84-16 + MI10-600	110	150	220	230	230	3705	1533	2172	462	276	186	h+v	4Rd 1x35P	4Rd 1x16P	1)	1)	1)
17	PN84-17 + MI10-740	140	190	275	230	230	3960	1673	2287	508	312	196	h+v	4Rd 1x50P	3/4Rd 1x25P	1)	1)	1)

Remarks :

1) Details on request

2) Motors "M…." are PLEUGER rewindable motors. Motors "FR…" are FRANKLIN canned-type motors.
Motor selection for water temp. 20 °C and velocity at motor surface ≥ 0,2m/sec . Motor leads must be submerged.